

MENU/ESC

NTER

RANGE

MARK

FUNC

GAU

ODE

BRILL

# 5.7" Color LCD FISH FINDER

G: A

40





RezBoost





RezBoost



autil .

AUTO



50.

# technology, providing an incredible boost a compact narrowband transducer

#### Dual-frequency fish finder equipped with revolutionary new RezBoost<sup>™</sup> signal processing technology

Improved clarity and resolution that was previously impossible with conventional narrowband transducers has been made possible thanks to the new RezBoost™ technology.

## ACCU-FISH<sup>TM</sup> - A unique fish size analyzer based on the latest digital technology



### Bottom Discrimination - Analyze bottom structure

Provides an at-a-glance recognition of bottom composition with four types of graphical displays (Rocks/Sand/Gravel/Mud) when connected to a supported thru-hull or transom mount transducer.

### White Line feature - Discriminate fish lying near the bottom

The top edge of the bottom echo is displayed in white to clearly show bottom structures. This feature helps to discriminate between weeds and bottom fish distinctly.

**Configurable Alarm function** (depth, fish echoes, etc.)

### Share and display information on a chart plotter\*

FURUNO's TLL (Target Lat/Lon) output allows you to interface the FCV-628 with your FURUNO chart plotter so that you can mark fishing grounds with various information (L/L, Depth, Water Temp, Fish size and Bottom type). \* Requires a chart plotter.

Fast transmission rate of 3,000 PRR (Pulse Repetition Rate) per minute (at 5 m depth range)

# FCV-628 uses revolutionary new RezBoost™ in resolution and target separation, utilizing

## Fish Finder technology just took a big leap with RezBoost<sup>™</sup>!

18

# RezBoost

Model

#### **RezBoost**<sup>™</sup>

RezBoost<sup>™</sup> is a revolutionary new signal processing technology developed by FURUNO that improves resolution and target separation when using conventional narrowband transducers. Spot individual game fish surrounding bait balls, as well as fish close to the seabed. With RezBoost<sup>™</sup>, not only can you expect higher resolution and crisper visuals, but also improvements in the ACCU-FISH<sup>™</sup> function.

With RezBoost<sup>™</sup> the capabilities of conventional narrowband transducers can be dramatically improved. Compared to conventional signal processing techniques (FDF), a RezBoost<sup>™</sup> fish finder produces an image that is up to 8 times<sup>\*1</sup> clearer.

A TruEcho CHIRP<sup>™</sup> fish finder (requires a special transducer) produces an image that is up to 10 times<sup>\*1</sup> clearer when compared with FDF. What can be done with a conventional narrowband transducer, just like the one you might have installed on your vessel, is truly impressive<sup>\*2</sup>.

\*1 RezBoost™ performance may vary depending on depth, range and signal frequency used.
\*2 The Enhanced mode of RezBoost™ requires a RezBoost™ capable thru-hull or transom mount transducer.

**5.7" Color LCD FISH FINDER** 

FCV-628

# technology, providing an incredible boost a compact narrowband transducer

With RezBoost<sup>™</sup> technology, the resolution is increased, leading to sharper and more defined echoes. Thanks to this increase in resolution, the accuracy of the ACCU-FISH<sup>™</sup> function is also improved. ACCU-FISH<sup>™</sup> is very useful when you need to determine fish size, but also has the added benefit of making fish echoes more visible when viewed from a distance. With ACCU-FISH<sup>™</sup> you can spot individual fish echoes even from the deck on your vessel.

FISH SIZE

0

MENU/ESC

ENTER

RANGE


MARK

FUNC

HODE



ACCU-FISH™ OFF



ACCU-FISH™ ON

**ACCU-FISH** 

# ACCU-FISH<sup>™</sup> identifies individual fish with size and fish mark function

#### Recognizes individual or multiple fish instantaneously


ACCU-FISH<sup>™</sup> is a fish size assessment function of FCV-628 that is proprietary to FURUNO. In order to assess individual fish size, echo returns are evaluated based on strength and turned into fish size display on screen.

ACCU-FISH<sup>™</sup> can detect fish size from 10 to 199 cm, in depths of 2 to 100 m.

#### **Display fish marks**

The fish mark can be utilized to display individual fish echoes when they are detected. It helps beginners to identify fish echoes for a more engaging fishing experience. Fish marks are selectable from either a circle or square, as well as, two fish symbols. The fish symbols, displayed in two different sizes (Large: over 50 cm, Small: 10 to 49 cm), are a great help for anglers when identifying individual fish. The circle and square symbols identify individual fish without hiding the underlying echo.

In some instances, fish size indicated on FCV-628 may differ from actual size. Please read the operator's manual carefully before using this feature.



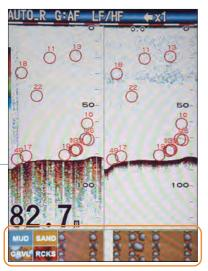
Circles displayed over fish echoes along with their approximate size.

# **Bottom Discrimination function**

FCV-628's Bottom Discrimination function enables the fish finder to indicate whether the bottom is composed mainly of rocks, gravel, sand or mud. The Bottom Discrimination function provides you with valuable information that helps you locate rich fishing grounds, and boost your catch of the day.

Please keep the following in mind when using the Bottom Discrimination Sounder:


- 1) Use at a depth of 5 m 100 m.
- 2) Use a transom or thru-hull mount transducer.
- 3) Install the transducer parallel to the bottom of the vessel.
- 4) To show a consistent display of the actual bottom, set the display range to "auto".
- 5) Enter the ship's draft value.
- 6) Use a ship speed of 10 kn or less.
- 7) In some instances, the bottom component indicated on the FCV-628 may differ from the actual bottom structure.
  - Please read the operator's manual carefully before using this feature.





#### **Graphic mode**

The standard graphic display mode shows the most probable bottom composition by graphic or four colors.



#### Probability mode The probability display mode shows the most probable

bottom composition in graph form.


## White Line function distinguishes fish from the seabed

This function is useful for discriminating bottom fish as well as judging fish school density.



# **Fish Alarm function**

When fish echoes appear in an area preset by the user, the FCV-628 will sound a loud alarm, as well as, display an alarm icon on screen. The integrated alarm can also be set to be triggered by specific conditions for water depth, target depth, water temperature, bottom type and more. You never have to miss a target again.



## Swivel mounting bracket

The gimbal mount allows the display unit to swivel around when desktop mounted. You can adjust the angle of the display for optimal viewing comfort.



#### SPECIFICATIONS OF FCV-628

GENERAL	
Frequency	

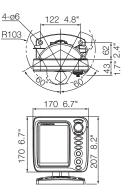
	GENERAL			
	Frequency	50 and 200 kHz		
	Output Power	600 W		
	DISPLAY			
	Display Type	5.7" color LCD		
	Effective Display Area	87.1 (W) x 116.2 (H) mm		
	Pixel Number	480 x 640 (VGA)		
	Display	Single frequency (50 or 200 kHz),		
		Dual-frequency, Zoom, Nav data,		
		A-scope, Marker zoom, Bottom zoom,		
		Bottom-lock, Bottom Discrimination,		
		ACCU-FISH™, RezBoost™		
	Basic Range	2-1200 m*		
		*m, ft, fm, HR, pb can be selected in the menu		
	Alarm	Bottom, Fish (Normal), ACCU-FISH™,		
		Fish (B/L), Bottom Discrimination, Fish		
		Level, Temperature, Speed, Arrival and		
		Battery		
	Language	English, French, Spanish, German,		
		Italian, Portuguese, Greek, Polish,		
		Danish, Swedish, Norwegian, Finnish,		
		Chinese, Japanese, Thai, Vietnamese		
	Range Phasing	up to 1200 m		
	Expansion Range	Bottom-lock expansion: 2-10 m		
		Sectional expansion: 2-1200 m		
	Picture Advance Speed	8 steps: stop, 1/16, 1/8, 1/4, 1/2,		
	Dulaslangth & DDD	1, 2, 4		
	Pulselength & PRR	0.04 to 3.0 ms, Max 3,000 pulse/min MEA 0183 Ver 1.0/2.0/3.0)		
	Intenace (IECO1102-1, 1	Input: BWC, GGA, GLL, GNS, HDG, HDT,		
		MDA, MTW, MWV, RMA, RMB,		
		RMC, VHW, VTG, XTE, ZDA		
		Output: DBS, DBT, DPT, MTW*, RMB*,		
		VHW*, TLL* by key operation		
		* External data required		
	ENVIRONMENT			
	Temperature	-15°C to +55°C		
	Waterproofing	IP56		
	POWER SUPPLY	12-24 VDC: 1.1-0.5 A		
	EQUIPMENT LIST			
	Standard			
	1. Display Unit	CV-628		
	2. Installation Materials a			
Option				
	1. Speed/Temperature Sensor			
	ST950, T-04MSB, T-04MTB			
	2. Connector Kit for Connection of Speed			
& Temperature Sensor or Temperature Sensor				
3. NMEA+Power Cable				

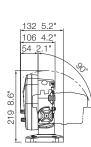
#### Transducers (Specify when ordering)

520-5PSD, 520-5MSD, 520-PLD, 525-5PWD, 525T-PWD, 525T-BSD, 525T-LTD/12, 525T-LTD/20, 525STID-MSD, 525STID-PWD, SS60-SLTD/12, SS60-SLTD/20

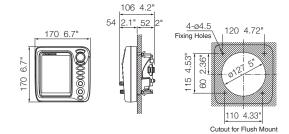
#### **DISPLAY UNIT**

Bracket Mount 1.3 kg 2.9 lb





Flush Mount 0.9 kg 2 lb



#### **INTERCONNECTION DIAGRAM**

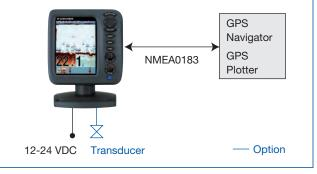
China | www.furuno.com/ci

Singapore | www.furuno.s

FURUNO SINGAPORE

ia www.furuno.id

PT FURUNO ELECTRIC INDONESIA



Beware of similar products

All brand and product names are registered trademarks, trademarks or service marks of their respective holders.

#### SPECIFICATIONS SUBJECT TO CHANGE WITHOUT NOTICE

FURUNO ELECTRIC CO., LTD. Japan | \ w.furuno.cor FURUNO U.S.A., INC. FURUNO PANAMA S.A. Republic of Panama | www.furuno.com.pa FURUNO (UK) LIMITED FURUNO NORGE A/S Norway | www.furuno.no

#### FURUNO DANMARK A/S enmark | www.furuno.d FURUNO SVERIGE AB www.furuno.s FURUNO FINLAND OY Finland | www.furuno.fi FURUNO POLSKA Sp. Z o.o. Poland | www.furuno.pl FURUNO DEUTSCHLAND GmbH Germany | www.furuno.de

FURUNO FRANCE S.A.S. France | www.furuno.f FURUNO ESPAÑA S.A. Spain | www.furuno.e FURUNO ITALIA S.R.L. Italy | www.furuno.it FURUNO HELLAS S.A. Greece | www.furuno.gr FURUNO (CYPRUS) LTD Cyprus | www.furuno.com.cy

FURUNO SHANGHAI CO., LTD. FURUNO ELECTRIC (MALAYSIA) SND. BHD. Malaysia | www.furuno.my FURUNO CHINA CO., LTD. Hong Kong | www.furuno.com/cn

> D-2304LB Catalogue No. CA000002028