

# 5.7" COLOR LCD FISH FINDER

The FCV-688 provides valuable information to help you locate rich fishing grounds and boost your catch!

URU

FULLEUT





Discrimination





www.furuno.com

MENU/ESC

NTER

RANGE

MARK

FUNC

Auto Tuning (Sensitivity)

## The FCV-688 knows fish size and bottom

- Equipped with Furuno's latest technology: the Bottom Discrimination Function Analyze bottom structure\*
  Provides an at-a-glance recognition of bottom form with four types of graphical displays (Rocks/Gravel/Sand/Mud) when connected to required thru-hull or transom mount transducer.
  \* Thru-hull or transom transducer mount required
- ► ACCU-FISH<sup>M</sup> A unique fish size analyzer based on the latest digital technology
- White Line feature Discriminate fish lying near the bottom •The top edge of the sea floor is displayed in white to clearly show structures. •This feature helps to discriminate bottom fish distinctly.
- Configurable Alarm function (depth, fish echoes, etc.)
- Post-processing Gain Control applied to all echoes displayed on the screen
- Share and display information on a chart plotter\*
  Furuno's TLL (Target Lat/Lon) output allows you to interface the FCV-688 with your chart plotter so that you can mark fishing spots with various information (L/L, Depth, Water Temp, Fish size, Bottom).
  \* Required connection to chart plotter.
- Fast transmission rate of 3,000 PRR (Pulse Repetition Rate) per minute (at 5 m depth range)



#### "ACCU-FISH™" identifies individual fish with size and fish mark function

#### **Recognizes individual or multiple fish instantaneously**

ACCU-FISH<sup>™</sup> is a revolutionary fish size assessment function of the FCV-688. In order to assess individual fish size, the echo strength from the fish needs to be computed and turned into fish size display on the screen. It can detect the fish size of 10 to 199 cm, in the depth of 2 to 100 m.

#### **Displaying fish marks**

The fish mark can be utilized to display on individual fish echoes when detected. It helps beginners to identify the fish targets on the display for a more fun fishing experience. Fish mark is selectable from two types of fish symbol, circle and square. The fish symbol, displayed in two different sizes (Large: over 50 cm, Small: 10 to 49 cm), is a great help for anglers to identify fish targets. Circle and square indentify targets without hiding fish echo.



#### Displaying fish size or fish depth

Activating the ACCU-FISH<sup>™</sup> from the menu, FCV-688 displays fish size on the individual fish echo. When the ACCU-FISH<sup>™</sup> is used concurrently with fish marks, it greatly helps anglers to identify fish targets on the display. You may also select and display the target depth instead of fish size, which helps to see how far the fish is from the boat.

In some instances, fish size indicated on the FCV-688 may differ from its actual size. Please carefully read the operation manual prior to utilizing this feature.



Circles or squares with fish sizes are displayed on fish echoes. When in dual frequencies mode, you can set the mark displayed on both or either frequency screen.



MARK

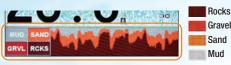
## structure under your boat!

#### **Bottom Discrimination feature**

The FCV-688's Bottom Discrimination feature enables the fish finder to indicate if a major component of the bottom is mud, sand, gravel or rocks.

The Bottom Discrimination feature provides you with valuable information to locate rich fishing grounds, while boosting your catch of the day.





#### **Probability mode**

The probability display mode shows the most probable bottom composition in graph form.



Rocks Gravel Sand Mud

#### Graphic mode

The standard graphic display mode shows the most probable bottom composition by graphic or four colors.

#### Please keep the following in mind when using the Bottom Discrimination Sounder:

- 1) Use at a depth of 5 m 100 m.
- 2) Use transducer in transom mount or thru-hull mount.
- 3) Set the transducer parallel to the bottom of the craft.
- 4) To show a consistent display of the actual bottom, set the range display of the fish finder screen to "auto".
- 5) Enter the ship's draft value.6) Use a ship speed of 10 kn or less.
  - 7) In some instances, bottom component indicated on the FCV-688 may differ from its actual bottom structure. Please carefully read the operation manual prior to utilizing this feature.

#### White Line function distinguishes fish from bottom

The white line function helps you distinguish bottom fish from the bottom by changing the strongest signal color to white. This function is not only useful discriminating bottom fish but is also valuable for judging fish school density. The setting range is 0%-100%, in intervals of 1%. The higher the value the thicker the line.

#### **Field Test**

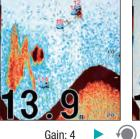
**Screenshot from fish reef in lake:** Many fish marks appears on the screen in the thick weed bed. The white line function helps distinguish bottom and weed from the actual fish.





#### **Post-Processing Gain Control**

With conventional gain controls, changes are made for new echoes only when a change in the setting is applied. With the FCV-688's Post-Processing Gain Control, changes in the gain setting are applied to new echoes as well as all of the echoes already on the screen. Because the changes are applied to both new and existing returns, you will be able to quickly and easily find the right gain setting for your conditions.







)





Conventional gain setting



#### Fish Alarm function

When fish echoes come in the area which you set above the bottom, beeps sound and the alarm icon flashes at the top right corner of the screen. Furthermore, an integrated alarm setting is also available that can be set by every and each condition, including water depth, target depth, water temp, bottom component, etc.

### Swivel mounting bracket to adjust the angle of the display unit

The gimbal mount allows the display unit to swivel around when desktop mounted. You can adjust the angle of the display to get the optimum viewing angle.



#### **SPECIFICATIONS OF FCV-688**

#### GENERAL

Frequency Output Power DISPLAY	50 and 200 kHz 600 W
Display Type	5.7" color LCD
Effective Display Area	87.1 (W) x 116.2 (H) mm
Pixel Number	640 x 480 (VGA)
Display	Single frequency (50 or 200 kHz),
	Dual-frequency, Zoom, Nav data,
	A-scope, Marker zoom, Bottom zoom,
	Bottom-lock, Bottom Discrimination,
	ACCU-FISH™
Basic Range	2-1200 m*
	*m, ft, fm, HR, pb can be selected in the menu
Alarm	Bottom, Fish (Normal), ACCU-FISH™,
	Fish (B/L), Bottom Discrimination, Fish
	Level, Temperature, Speed, Arrival and
	Battery
Language	CV-688C: Chinese, English
	CV-688E: English, French, Spanish,
Dense Dheeiner	Thai, Vietnamese, Indonesian, Burmese
Range Phasing	up to 1200 m
Expansion Range	Bottom-lock expansion: 2-10 m
Diatura Advance Speed	Sectional expansion: 2-1200 m
Picture Advance Speed	8 steps: stop, 1/16, 1/8, 1/4, 1/2, 1, 2, 4
Pulselength & PRR	0.1-3.0 ms, Max 3,000 pulse/min
Interface	(Input) BWC, GGA, GLL, GNS, HDG,
	HDT, MDA, MTW, MWV, RMA, RMB,
	RMC, VHW, VTG, XTE, ZDA
	(Output) DBS, DBT, DPT, MTW*, RMB*,
	VHW*, TLL* by key operation
	* External data required.

#### ENVIRONMENT

Temperature Waterproofing POWER SUPPLY EQUIPMENT LIST Standard

1. Display UnitCV-688E/688C (for Chinese)2. Installation Materials and Standard Spare Parts

IP55

-15°C to +55°C

12-24 VDC, 13W

- Option
- 1. Speed/Temperature Sensor ST950 (Thru-hull, bronze/plastic)
- 2. Connector Kit for Connection of Speed
- & Temperature Sensor or Temperature Sensor 3. NMEA+Power Cable
- 3. INIVIEA+POWER Gable

Beware of similar products All brand and product names are registered trademarks, trademarks or service marks of their respective holders.

FURUNO ELECTRIC CO., LTD. Japan | www.furuno.com FURUNO U.S.A., INC. U.S.A. | www.furunousa.com FURUNO PANAMA S.A. Republic of Panama | www.furuno.com.pa FURUNO (UK) LIMITED U.K. | www.furuno.co.uk FURUNO NORGE A/S Norway | www.furuno.no FURUNO DANMARK A/S Denmark | www.furuno.dk FURUNO SVERIGE AB Sweden | www.furuno.se FURUNO FINLAND OY Finland | www.furuno.fi FURUNO POLSKA Sp. Z o.o. Poland | www.furuno.pl FURUNO DUTSCHLAND GmbH Germany | www.furuno.de FURUNO FRANCE S.A.S. France | www.furuno.fr FURUNO ESPAÑA S.A. Spain | www.furuno.es FURUNO ITALIA S.R.L. Italy | www.furuno.it FURUNO HELLAS S.A. Greece | www.furuno.gr

FURUNO (CYPRUS) LTD Cyprus | www.furuno.com.cy

#### SPECIFICATIONS SUBJECT TO CHANGE WITHOUT NOTICE

FURUNO SHANGHAI CO., LTD. China | www.furuno.com/cn FURUNO CHINA CO., LTD. Hong Kong | www.furuno.com/cn FURUNO SINGAPORE Singapore | www.furuno.sg PT FURUNO ELECTRIC INDONESIA Indonesia | www.furuno.id FURUNO ELECTRIC (MALAYSIA) SND. BHD. Malaysia | www.furuno.my

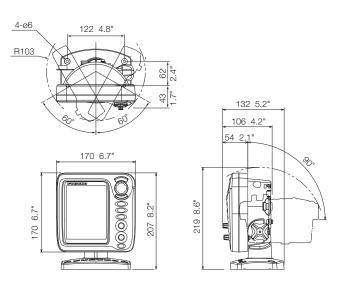
C-2302LB Catalogue No. CA000002007

Transducers (Specify when ordering)

520-5PSD (Plastic thru-hull), 520-5MSD (Bronze thru-hull), 525STID-MSD (Bronze thru-hull with a speed/temp sensor), 525STID-PWD (Plastic transom with a speed/temp sensor)

#### **DISPLAY UNIT**

Bracket Mount 1.3 kg 2.9 lb



#### INTERCONNECTION DIAGRAM

