FURUNO

Wenther Fax





Reliable weather factinformation under al



The FAX-410 is a marine weather facsimile receiver designed to receive and print high quality, high definition weather charts and satellite images, which are transmitted from onshore stations located around the world.

The FAX-410 can automatically select the receiving band depending on the quality of current signal reception. This enables the FAX-410 to receive the high quality weather charts and satellite images with little noise even under changing weather conditions. The receiving channels can be selected from the 314 channels in total, consisting of

- Automatic channel selection by judging the quality of signal reception
- All known facsimile channels in 2-25 MHz bands are pre-programmed: 150 channels
- Additional memory capacity of 164 user-programmable channels available

150 pre-programmed and 164 user-programmed channels. The FAX-410 can also be programmed for automatic, unattended operation by time or by WMO remote control signal. Up to 16 programs can be set per week for such an automatic operation.

The weather charts and satellite images are printed quietly on 10" wide thermal recording paper. The satellite images are printed with 9 gray levels (from black to white) to display highly defined images of clouds.

- ► Full automatic operation by a built-in schedule timer (16 programs can be set per week for automatic operation)
- Quiet thermal printing due to minimal mechanical components
- ▶ 10" wide thermal recording paper with clear and easy-to-watch weather charts and satellite images in nine gray levels

simile receiver gathers and generates crucial weather conditions at sea



Weather Chart

Automatic reception of the channel with the highest signal quality available enables the FAX-410 to receive and print out weather charts with little noise. The channel selection is automatically made according to receiving locations and time of the day.



Front Panel

LCD

The LCD on the front panel can display two lines of 32 characters. 4 levels of backlight brightness of the LCD can be selected according to the lighting conditions of the bridge area simply by pressing DIM key.

Tuning Indicator 3 LEDs indicate the reception status illustrating whether the frequency is properly tuned or it should be moved up or down.



Synchronization Setting

When printed weather charts and satellite images glide to left or right, synchronization can be adjusted by a SYNC knob.

Keys

Operational setting can be configured with combinational use of operation keys and ten keys on the front panel. The following is the brief introduction to the operational setting of the FAX-410.

PRG Mode selection

DIM Backlight brightness setting

SPD Selection of scanning speed

IOC Switching of IOC

FRQ Switching to the frequency mode and frequency selection

CH Switching to the channel mode and channel selection

REV Reversing black-white in recording

RCD Start/stop recording

SPECIFICATIONS

PRODUCT NAME FACSIMILE RECEIVER

RECEIVER CHARACTERISTICS

Frequency Range 2-25 MHz in 100 Hz steps

Number of Channels 150 pre-programmed channels and 164 channels for

memory

Receiving System Synthesized double super heterodyne

Mode of Reception F3C

Sensitivity Less than 2 V at 20 dB SINAD

Tuning Monitor 3 LEDs indicate whether the frequency is properly received or that it should be moved up or down.

RECORDER CHARACTERISTICS

Recording System Thermal head printing. Thernal recording paper

(257 mm x 30 m) with effective width of 252 mm

Scanning Speed 60, 90 or 120 rpm I.O.C. 576 or 288 Gradation 9 gradations
Phase Control Automatic or manual

Phase Control Automatic or manual
External Input Signal Level 0 dBm at 600 ohms
Operation Automatic or manual

Automatic start/stop by W.M.O. remote control signal

Schedule Timer: 16 programs/week

POWER SUPPLY (please specify when placing a purchase order)

AC model: 100/115/200/230 VAC: 0.3/0.26/0.15/0.13 A

DC model: 12-24 VDC: 2.3-1.15 A

Environment

Temperature: -10C to +50C

EQUIPMENT LIST

Standard

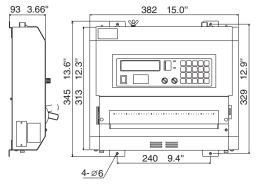
Receiver Unit (1 roll of thermal paper inset) FAX-410
 Installation Materials and Standard Spare Parts
 1 set

Option

- Pre-amp unit FAX-5 with 1 m or 15 m cable
- 2. Whip Antenna for FAX-5 04S4176
- 3. Extension Kit for Antanna Cable OP04-2 10/20/30/40/50 m
- 4. Whip Antenna FAW-6R2/FAW-6R2A (6 m)
- 5. Junction Box ARD-1
- 6. Recording Paper

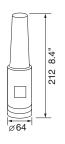
Receiver Unit

FAX-410 7.4 kg 16.3 lb

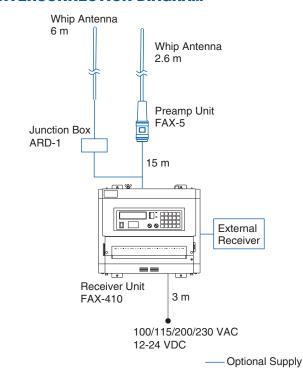


Preamp Unit (option)

FAX-5 1.3 kg 2.9 lb



INTERCONNECTION DIAGRAM



All brand and product names are registered trademarks, trademarks or service marks of their respective holders.

SPECIFICATIONS SUBJECT TO CHANGE WITHOUT NOTICE

FURUNO ELECTRIC CO., LTD. Japan | www.furuno.com

FURUNO U.S.A., INC. U.S.A. | www.furunousa.com

FURUNO PANAMA S.A.
Republic of Panama | www.furuno.com.pa
FURUNO (UK) LIMITED
U.K. | www.furuno.co.uk

U.K. | www.furuno.co.uk

FURUNO NORGE A/S

Norway | www.furuno.no

FURUNO DANMARK A/S
Denmark | www.furuno.dk
FURUNO SVERIGE AB
Sweden | www.furuno.se

FURUNO FINLAND OY Finland | www.furuno.fi

FURUNO POLSKA Sp. Z o.o. Poland | www.furuno.pl FURUNO DEUTSCHLAND GmbH

FURUNO FRANCE S.A.S. France | www.furuno.fr FURUNO ESPAÑA S.A.

Spain | www.furuno.es FURUNO ITALIA S.R.L. Italy | www.furuno.it FURUNO HELLAS S.A. Greece | www.furuno.gr

FURUNO (CYPRUS) LTD
Cyprus | www.furuno.com.cy

FURUNO SHANGHAI CO., LTD.
China | www.furuno.com/cn
FURUNO CHINA CO., LTD.

Hong Kong | www.furuno.com/cn
FURUNO KOREA CO., LTD

FURUNO SINGAPORE Singapore | www.furuno.sg PT FURUNO ELECTRIC INDONESIA Indonesia | www.furuno.id FURUNO ELECTRIC (MALAYSIA) SND. BHD. Malaysia | www.furuno.my